





Table of Contents

| Executive Summary · · · · · · · · 1 |
|---|
| Market Snapshot · · · · · · 2 |
| Store Types · · · · · 3 |
| Unit Types Offered · · · · · · 3 |
| Overall Market Supply Metrics · · · · · · 3 |
| Size of Market per Store · · · · · · · 4 |
| Market Spending Power · · · · · · 4 |
| Rate per Square Foot by Unit Type · · · · · · · 5 |
| Average Unit Type Rates · · · · · 5 |
| Current Inventory Availability by Unit Type · · · · · · · · · · · · 6 |
| Known Developments · · · · · · · · 7 |
| All Stores List · · · · · · · · · · · · · · · · · 7 |

Market Summary

Market: Milton Keynes

Market Type: City

Comparisons are made with: National Totals and Averages

This Market Report consists of data gathered from multiple public information sources and proprietary analysis and calculations made by StorTrack Analytics Team. The report includes sections listed below. The executive summary of this report is as follows:

| | This Market | National |
|-------------------------|-------------|----------|
| No. of Stores in Market | 12 | 4,009 |

Current Supply to Market:

There is 0.96 square feet/capita supply in this market. The UK national average is 1.58 sqft/capita.

Across all unit types, there is currently 33.33% of inventory offline (not available). The UK national figure at the moment is 0% of inventory offline and comparing against national average, this market's supply level could be characterized as an under-supply.

Rate Trends in Market:

The rate in this market has trended up in the last 3 months, by 23.71%. This would indicate a increased demand against available supply. The current UK national rate trend for the past 3 months is up, by 15.07%.

Use of Promotions:

StorTrack converts promotional activity into a measurable score so as to be able to make a determination if the promotional 'value' in a market is increasing or decreasing. An increase in promotional activity means the aggregate value of promotions is growing as stores offer better promotional deals to attract customers, whilst a decrease in promotional activity means the aggregate value of promotions is shrinking and less deals are being offered.

In this market, over the past 3 months, promotional activity has decreased by 0%.

New Developments:

There is one known new development in this market.

StorTrack is currently tracking 116 new developments across the UK.



Market Snapshot

The Market Snapshot is a one-look overview of the market.

| | This Market | National |
|------------------------------------|-------------|-------------|
| Net Rentable Sq Ft | 241,524 | 100,667,152 |
| Sq Ft per Capita | 0.96 | 1.58 |
| Sq Ft per Household | 2.84 | 4.12 |
| Stores | 12 | 4,009 |
| New Developments | 1 | 116 |
| Stores opened within the last year | 0 | 12 |
| Population | 251,816 | 63,673,119 |
| Households | 85,077 | 24,434,594 |
| Rental Households | 26,301 | 6,952,502 |
| Rental Households Percentage | 30.91% | 28.45% |
| Median Household Income | £51,681 | £38,180 |
| Average Rate per Sq Ft | £0.66 | £1.15 |
| Rate Trend (12 months) | 23.71% | 15.07% |
| Units Not Advertised | 0% | 15% |

Store Types

This is a breakdown of the Stores within this Market. The grid below shows all the stores within the Market, broken down by Midsize Operators (2+ stores) and Small Operators (1 store, independent operators).

| CTORES IN MARKET | | MID OPS | | SMALL OPS |
|------------------|--------|-------------|--------|-------------|
| STORES IN MARKET | NUMBER | % OF MARKET | NUMBER | % OF MARKET |
| 12 | 6 | 50.00% | 6 | 50.00% |
| 4,009 | 1,508 | 37.62% | 2,489 | 62.09% |

■ This Market ■ National Totals and Averages

Unit Types Offered

Analysis of the most common unit types - with the percentage of Stores in the market currently offering that unit type.

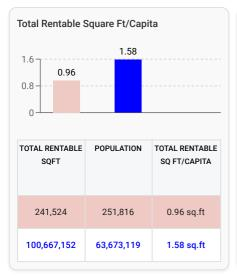
| ALL UNITS | 20 SQFT | 25 SQFT | 35 SQFT | 40 SQFT | 50 SQFT | 80 SQFT | 100 SQFT | 150 SQFT | 160 SQFT | 200 SQFT | CAR PARKING | RV PARKING |
|-----------|---------|---------|---------|---------|---------|---------|----------|----------|----------|----------|----------------|------------|
| 66.67% | 25.00% | 41.67% | 58.33% | 16.67% | 50.00% | 16.67% | 50.00% | 50.00% | N/A | 33.33% | N/A | N/A |
| 100.00% | 25.80% | 55.35% | 47.55% | 27.85% | 61.09% | 22.96% | 56.98% | 49.04% | 19.63% | 41.11% | 5.03% | 9.71% |

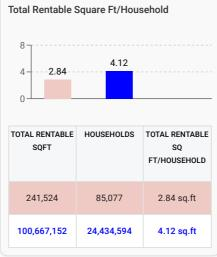
■ This Market ■ National Totals and Averages

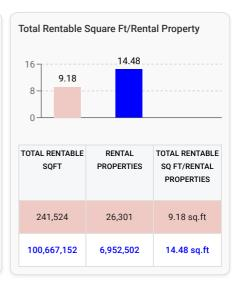
Overall Market Supply Metrics

Analysis of supply metrics in the market. A side-by-side bar chart comparison, shows the Market's Total Rentable Square Footage per Capita, Total Rentable Square Footage per Household and Total Rentable Square Footage per Rental Property.

Population data based on 2019 demographics data. Households and Rental Properties data based on 2011 demographics data.







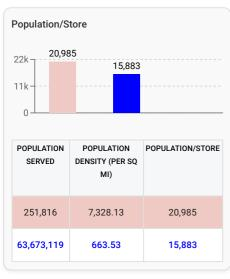
■ This Market ■ National Totals and Averages

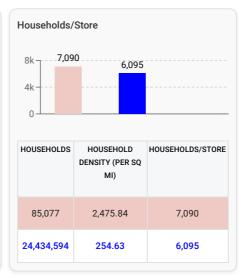



Size of Market per Store

Analysis on the supply of the market against the market's population. A side-by-side bar chart comparison, shows the Market's total Population per Store, Market Households per Store and Rental Properties per Store.

Population data based on 2019 demograhics data. Households and Rental Properties data based on 2011 demographics data.





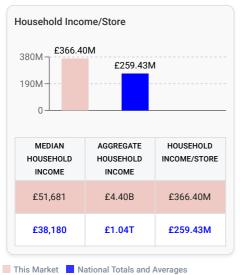


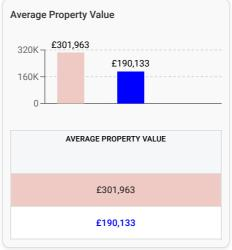
This Market National Totals and Averages

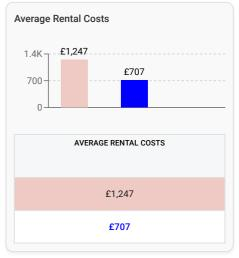
Market Spending Power

Analysis on the market's spending power. A side-by-side bar chart comparison, shows the Market's Median Household Income, Aggregate Household Income, Household Income per Store, Average Market Property Value, and Average Rental Costs.

 $Household\ Income\ data\ based\ on\ 2011\ demographics\ data.\ Average\ Property\ Value\ data\ based\ on\ 2019\ data.\ Average\ Rental\ Cost\ data\ based\ on\ 2020\ data.$







Rate per Square Foot by Unit Type

Analysis of the average rate per square foot by each of the most common unit types.

| ALL UNITS | 20 SQFT | 25 SQFT | 35 SQFT | 40 SQFT | 50 SQFT | 80 SQFT | 100 SQFT | 150 SQFT | 160 SQFT | 200 SQFT | CAR PARKING | RV PARKING |
|-----------|---------|---------|---------|---------|---------|---------|----------|----------|----------|----------|----------------|------------|
| £0.66 | £1.09 | £1.04 | £0.65 | £0.83 | £0.63 | £0.40 | £0.60 | £0.51 | N/A | £0.53 | N/A | N/A |
| £1.18 | £1.09 | £0.93 | £0.82 | £0.83 | £0.73 | £0.51 | £0.63 | £0.59 | £0.33 | £0.58 | £20.18 | £7.80 |

[■] This Market ■ National Totals and Averages

Average Unit Type Rates

Comparison of each of the most common unit types and the average Advertised Online rate for each.

| ALL UNITS | 20 SQFT | 25 SQFT | 35 SQFT | 40 SQFT | 50 SQFT | 80 SQFT | 100 SQFT | 150 SQFT | 160 SQFT | 200 SQFT | CAR PARKING | RV PARKING |
|-----------|---------|---------|---------|---------|---------|---------|----------|----------|----------|----------|----------------|------------|
| £45.74 | £21.71 | £26.12 | £22.69 | £33.16 | £31.35 | £32.28 | £59.72 | £75.99 | N/A | £105.77 | N/A | N/A |
| £50.41 | £21.82 | £23.31 | £28.65 | £33.06 | £36.71 | £40.57 | £62.58 | £87.85 | £52.32 | £115.28 | £22.08 | £12.45 |

■ This Market ■ National Totals and Averages

Current Inventory Availability by Unit Type

Current number of Stores in the market offering each of the most common unit types.

| LINUT TVDEO | THIS M | ARKET | NATIONAL TOTALS | AND AVERAGES |
|-------------|----------|-----------|-----------------|--------------|
| UNIT TYPES | ONMARKET | OFFMARKET | ONMARKET | OFFMARKET |
| ALL UNITS | 8(100%) | 0(0%) | 1,411(85%) | 251(15%) |
| 20 SQFT | 3(100%) | 0(0%) | 364(71%) | 152(29%) |
| 25 SQFT | 5(100%) | 0(0%) | 781(87%) | 117(13%) |
| 35 SQFT | 7(100%) | 0(0%) | 671(81%) | 157(19%) |
| 40 SQFT | 2(100%) | 0(0%) | 393(72%) | 156(28%) |
| 50 SQFT | 6(100%) | 0(0%) | 862(89%) | 102(11%) |
| 80 SQFT | 2(100%) | 0(0%) | 324(67%) | 160(33%) |
| 100 SQFT | 6(100%) | 0(0%) | 804(86%) | 129(14%) |
| 150 SQFT | 6(100%) | 0(0%) | 692(85%) | 125(15%) |
| 160 SQFT | N/A | N/A | 277(63%) | 162(37%) |
| 200 SQFT | 4(100%) | 0(0%) | 580(82%) | 129(18%) |
| CAR PARKING | N/A | N/A | 71(44%) | 92(56%) |
| RV PARKING | N/A | N/A | 156(69%) | 69(31%) |

[■] This Market ■ National Totals and Averages

Known Developments

Profile information on every property development in the market. Each development profile includes information such as development Stage, Project Type, Store Name, Owner, Address, etc.

| In Construction |
|--|
| New Building |
| MK Self Storage |
| MK Self Storage |
| - |
| _ |
| Yard at corner of Colts Holm Rd and, Old Wolverton Rd, Wolverton, Milton Keynes MK12 5PZ |
| - |
| _ |
| _ |
| _ |
| - |
| _ |
| 31-Dec-2021 |
| - |
| http://www.mkselfstorage.com/index.php |
| - |
| 06-Jul-2021 |
| |

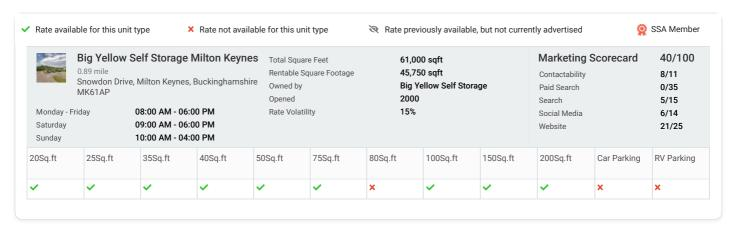
All Stores List

Profile information on every store in the market. Store profile information includes the Store Name, Store Address, Total Rentable Square Footage, Year Opened, Company owner and/or Operating Company, Rate Volatility over the past 30 days.

Total Square Feet values displayed here are obtained from public sources, including city and county property records. When this information is unavailable, StorTrack uses mapping tools or internal models to estimate the size of the property - such properties have an asterisk (*) next to their Total Square Feet value.

How is Rentable Square Feet (RSF) calculated for each property?

RSF is 95% of TSF if the property has 1 floor | RSF is 85% of TSF if the property has 2 floors | RSF is 75% of TSF if the property has 3 or more floors | RSF is 95% of TSF if the property has an unknown number of floors





All Stores List Continued

| - | UK Storage | e Company-M | Ailton Keynes | | are Feet Square Footage | | 57 sqft 54 sqft | | | Scorecard | 27/100 |
|--|---|---|--|---|---------------------------------|--|---|----------|--|---------------------------|--|
| Monday - Sunday | 6 Danbury Co Buckinghams | urt, Linford Wood hire MK146PL 08:30 AM - 07 09:00 AM - 05 | | Owned by Opened Rate Volat | | | torage Compan | y | Contactability Paid Search Search Social Media Website | | 8/11 0/35 0/15 1/14 18/25 |
| 0Sq.ft | 25Sq.ft | 35Sq.ft | 40Sq.ft | 50Sq.ft | 75Sq.ft | 80Sq.ft | 100Sq.ft | 150Sq.ft | 200Sq.ft | Car Parking | RV Parking |
| , | × | × | × | × | × | × | × | × | × | × | × |
| No Image Available | 77 Alston Driv Milton Keynes | elf Storage 1.5 ve Bradwell Abbe s, Buckinghamsh 07:00 AM - 07 | ey Industrial Esta nire MK139HG | Total Squa Rentable S Owned by Opened Rate Volat | Square Footage | 25,83 | 33 sqft [*] 33 sqft 8ox Self Storage | | Marketing Contactability Paid Search Search Social Media Website | Scorecard | 23/100 6/11 0/35 1/15 0/14 16/25 |
| 0Sq.ft | 25Sq.ft | 35Sq.ft | 40Sq.ft | 50Sq.ft | 75Sq.ft | 80Sq.ft | 100Sq.ft | 150Sq.ft | 200Sq.ft | Car Parking | RV Parking |
| K | ~ | ~ | × | ~ | ~ | × | ~ | ~ | × | × | × |
| No Image Available Monday - Saturday Sunday | miles Chesney Wold MK61LA - Friday | | 1:00 PM | Rentable S | Square Footage | 1,629 | 5 sqft 9 sqft Self Storage | | Marketing Contactability Paid Search Search Social Media Website | Scorecard | 20/100 3/11 0/35 0/15 0/14 17/25 |
| 0Sq.ft | 25Sq.ft | 35Sq.ft | 40Sq.ft | 50Sq.ft | 75Sq.ft | 80Sq.ft | 100Sq.ft | 150Sq.ft | 200Sq.ft | Car Parking | RV Parking |
| K | × | ~ | × | ~ | × | ~ | ~ | ~ | × | × | × |
| | | | | | | | | | | | |
| Monday - Sunday | 11 Bilton Road MK11HW | - Milton Keynes d, Milton Keynes 08:00 AM - 06 10:00 AM - 04 | s, Buckinghamshi | | Square Footage | | 5 sqft 4 sqft Store | | Marketing Contactability Paid Search Search Social Media Website | Scorecard | 49/100 8/11 0/35 4/15 13/14 24/25 |
| Sunday | 11 Bilton Road MK11HW | d, Milton Keynes 08:00 AM - 06 | s, Buckinghamshi | ire Rentable S Owned by Opened | Square Footage | 2,864 Safe N/A | 4 sqft | 150Sq.ft | Contactability Paid Search Search Social Media | Scorecard Car Parking | 8/11 0/35 4/15 13/14 |
| Sunday 20Sq.ft | 11 Bilton Road MK11HW Saturday | 08:00 AM - 06 10:00 AM - 04 | s, Buckinghamshi 5:00 PM 1:00 PM | Rentable S Owned by Opened Rate Volat | Equare Footage | 2,864 Safe! N/A 5% | 4 sqft Store | 150Sq.ft | Contactability Paid Search Search Social Media Website | | 8/11 0/35 4/15 13/14 24/25 |
| Sunday 20Sq.ft Monday | 11 Bilton Road MK11HW Saturday 25Sq.ft Lok'nStore Etheridge Ave Buckinghams Wednesday | 08:00 AM - 06 10:00 AM - 04 35Sq.ft | 6:00 PM 1:00 PM 40Sq.ft X es ② 3.06 miles nes, 1:00 PM 1:00 PM 1:00 PM 1:00 PM 1:00 PM 1:00 PM | Rentable S Owned by Opened Rate Volat 50Sq.ft Total Square | 75Sq.ft re Feet Square Footage | 2,864 Safes N/A 5% 80Sq.ft × | 4 sqft Store 100Sq.ft 74 sqft 95 sqft store Limited | | Contactability Paid Search Search Social Media Website 200Sq.ft | Car Parking X Scorecard | 8/11 0/35 4/15 13/14 24/25 RV Parking |
| Sunday 20Sq.ft Monday Tuesday- Thursday Friday Saturday | 11 Bilton Road MK11HW Saturday 25Sq.ft Lok'nStore Etheridge Ave Buckinghams Wednesday | 08:00 AM - 06 10:00 AM - 04 35Sq.ft Milton Keynerue, Milton Keynerue, Milton Keynerue, Milton Keynerue, Milton AM - 04 08:30 AM - 06 08:30 AM - 08 08:30 AM - 08 | 6:00 PM 1:00 PM 40Sq.ft X es ② 3.06 miles nes, 1:00 PM 1:00 PM 1:00 PM 1:00 PM 1:00 PM 1:00 PM | Rentable S Owned by Opened Rate Volat 50Sq.ft Total Squa Rentable S Owned by Opened | 75Sq.ft re Feet Square Footage | 2,864 Safet N/A 5% 80Sq.ft × 79,57 75,59 Lok'r 1995 | 4 sqft Store 100Sq.ft 74 sqft 95 sqft store Limited | | Contactability Paid Search Search Social Media Website 200Sq.ft Marketing Contactability Paid Search Search Social Media | Car Parking X Scorecard | 8/11 0/35 4/15 13/14 24/25 RV Parking X 31/100 11/11 0/35 0/15 1/14 |



All Stores List Continued

| No Image Available Monday - F Saturday | Water Eaton II Bletchley, Milt MK23HW | ng Milton Key ndustrial Estate, i con Keynes, Bucki 08:30 AM - 06: 10:00 AM - 04: | 39 Barton Road, nghamshire | | quare Footage | 32,4 | 70 sqft 62 sqft age King | | Marketing Contactability Paid Search Search Social Media Website | Scorecard | 28/100 3/11 0/35 3/15 1/14 21/25 |
|--|---|--|--|---|--|---|--|-------------|--|--|---|
| Sunday 0Sq.ft | 25Sq.ft | Closed 35Sq.ft | 40Sq.ft | 50Sq.ft | 75Sq.ft | 80Sq.ft | 100Sq.ft | 150Sq.ft | 200Sq.ft | Car Parking | RV Parking |
| , | ✓ | ~ | ✓ | ✓ | ✓ | ✓ | ~ | ~ | ~ | × | × |
| Monday - S | Hammond Fa Buckinghams | orage 4.48 miles rm, Whaddon Ro hire MK170AU 12:00 AM - 11: | ad, Milton Keyne | Total Squa Rentable S Owned by Opened Rate Volati | quare Footage | 12,9 | 34 sqft [*] 52 sqft Self Storage | | Marketing Contactability Paid Search Search Social Media Website | Scorecard | 27/100 6/11 0/35 1/15 0/14 20/25 |
| 0Sq.ft | 25Sq.ft | 35Sq.ft | 40Sq.ft | 50Sq.ft | 75Sq.ft | 80Sq.ft | 100Sq.ft | 150Sq.ft | 200Sq.ft | Car Parking | RV Parking |
| : | × | × | × | × | × | × | × | × | × | × | × |
| No Image Available | Manor Farm, \ | m Self Storag Whaddon Rd,New s, Buckinghamshi | rton Longville, | Total Squa Rentable S Owned by | re Feet Guare Footage | 11,3 | 98 sqft 98 sqft or Farm Self S | torage | Marketing Contactability Paid Search | | 13/100 3/11 0/35 |
| Monday - S | Manor Farm, N Milton Keynes Sunday | Whaddon Rd,News, Buckinghamshi | rton Longville, re MK170AU 00 PM | Rentable S Owned by Opened Rate Volati | quare Footage ility | 11,3 Man N/A 0% | 98 sqft or Farm Self S | | Contactability Paid Search Search Social Media Website | | 3/11 0/35 0/15 3/14 7/25 |
| Monday - S | Manor Farm, Milton Keynes | Whaddon Rd,New s, Buckinghamshi | rton Longville, re MK170AU | Rentable S Owned by Opened | quare Footage | 11,3 Man N/A | 98 sqft | 150Sq.ft | Contactability Paid Search Search Social Media | | 3/11 0/35 0/15 3/14 |
| Monday - S | Manor Farm, Milton Keynes Sunday 25Sq.ft AB Self Sto Unit 35 Broug Lane, Milton Keynes | Whaddon Rd,News, Buckinghamshi 07:00 AM - 07: | 40Sq.ft 40Sq.ft washire MK160 | Rentable S Owned by Opened Rate Volati 50Sq.ft Total Squa S Rentable S | 75Sq.ft x re Feet | 11,3 Man N/A 0% 80Sq.ft X | 98 sqft or Farm Self S 100Sq.ft x 6 sqft 9 sqft Self Storage | 150Sq.ft | Contactability Paid Search Search Social Media Website 200Sq.ft | Car Parking × Scorecard | 3/11 0/35 0/15 3/14 7/25 |
| Monday - S OSq.ft No Image Available Monday - F Saturday Sunday | Manor Farm, Milton Keynes Sunday 25Sq.ft AB Self Sto Unit 35 Broug Lane, Milton Keynes | Whaddon Rd,News, Buckinghamshi 07:00 AM - 07: 35Sq.ft x Drage 4.5 miles hton Grounds, Br. Keynes, Buckingh. 07:00 AM - 07: 07:00 AM - 07: | 40Sq.ft 40Sq.ft washire MK160 | Rentable S Owned by Opened Rate Volati 50Sq.ft Total Squa S Rentable S Owned by Opened | 75Sq.ft x re Feet | 11,3 Man N/A 0% 80Sq.ft X | 98 sqft or Farm Self S 100Sq.ft x 6 sqft 9 sqft Self Storage | 150Sq.ft | Contactability Paid Search Search Social Media Website 200Sq.ft X Marketing Contactability Paid Search Search Search Social Media | Car Parking × Scorecard | 3/11 0/35 0/15 3/14 7/25 RV Parking X 16/100 3/11 0/35 3/15 1/14 |
| Monday - S 20Sq.ft No Image Available Monday - F Saturday Sunday | Manor Farm, Milton Keynes Sunday 25Sq.ft X AB Self Stc Unit 35 Broug Lane, Milton Keriday | Whaddon Rd,News, Buckinghamshi 07:00 AM - 07: 35Sq.ft X Drage 4.5 miles hton Grounds, Brickeynes, Buckingh. 07:00 AM - 07: 07:00 AM - 01: Closed | on PM average of the process of the | Rentable S Owned by Opened Rate Volati 50Sq.ft X Total Squa S Rentable S HZ Owned by Opened Rate Volati | 75Sq.ft x re Feet iquare Footage | 11,3 Man N/A 0% 80Sq.ft × 7,12 6,76 AB S N/A 0% | 98 sqft or Farm Self S 100Sq.ft X 6 sqft 9 sqft Self Storage | 150Sq.ft X | Contactability Paid Search Search Social Media Website 200Sq.ft X Marketing Contactability Paid Search Search Social Media Website | Car Parking X Scorecard | 3/11 0/35 0/15 3/14 7/25 RV Parking X 16/100 3/11 0/35 3/15 1/14 9/25 |
| Available Monday - S OSq.ft No Image Available Monday - F Saturday Sunday OSq.ft | Manor Farm, Milton Keynessunday 25Sq.ft X AB Self Stc Unit 35 Broug Lane, Milton Keriday 25Sq.ft X Ridge Hill F Little Horwoo | Whaddon Rd,News, Buckinghamshi 07:00 AM - 07: 35Sq.ft X Drage 4.5 miles hton Grounds, Briceynes, Buckinghamshi 07:00 AM - 07: 07:00 AM - 01: Closed 35Sq.ft | aton Longville, re MK170AU OO PM 40Sq.ft x bughton Ground amshire MK160 OO PM 40Sq.ft 40Sq.ft | Rentable S Owned by Opened Rate Volati 50Sq.ft Total Squa S Rentable S Owned by Opened Rate Volati 50Sq.ft Total Squa | 75Sq.ft x re Feet quare Footage dility 75Sq.ft x re Feet quare Footage | 11,3 Man N/A 0% 80Sq.ft X 7,12 6,76 AB S N/A 0% 80Sq.ft X | 98 sqft or Farm Self S 100Sq.ft x 6 sqft 9 sqft Self Storage 100Sq.ft x 7 sqft 5 sqft te Hill Farm | 150Sq.ft x | Contactability Paid Search Search Social Media Website 200Sq.ft X Marketing Contactability Paid Search Search Social Media Website 200Sq.ft | Car Parking X Scorecard Car Parking X Scorecard | 3/11 0/35 0/15 3/14 7/25 RV Parking X 16/100 3/11 0/35 3/15 1/14 9/25 RV Parking |
| Available Monday - S 20Sq.ft No Image Available Monday - F Saturday Sunday 20Sq.ft | Manor Farm, Milton Keynessunday 25Sq.ft X AB Self Stc Unit 35 Broug Lane, Milton Keriday 25Sq.ft X Ridge Hill F Little Horwoo | Whaddon Rd,News, Buckinghamshi 07:00 AM - 07: 35Sq.ft X Drage 4.5 miles hton Grounds, Brackynes, Buckinghamshi 07:00 AM - 07: 07:00 AM - 01: Closed 35Sq.ft X Farm 5.39 miles d Road Nash, Miles | aton Longville, re MK170AU OO PM 40Sq.ft x bughton Ground amshire MK160 OO PM 40Sq.ft 40Sq.ft | Rentable S Owned by Opened Rate Volati 50Sq.ft Total Squa Rentable S Owned by Opened Rate Volati ** Total Squa Rentable S Owned by Opened Route Volati ** Total Squa Rentable S Owned by Opened | 75Sq.ft x re Feet quare Footage dility 75Sq.ft x re Feet quare Footage | 11,3 Man N/A 0% 80Sq.ft X 7,12 6,76 AB S N/A 0% 80Sq.ft X | 98 sqft or Farm Self S 100Sq.ft x 6 sqft 9 sqft Self Storage 100Sq.ft x 7 sqft 5 sqft te Hill Farm | 150Sq.ft x | Contactability Paid Search Search Social Media Website 200Sq.ft X Marketing Contactability Paid Search Social Media Website 200Sq.ft X Marketing Contactability Paid Search Social Media Website 200Sq.ft X Marketing Contactability Paid Search Social Media | Car Parking X Scorecard Car Parking X Scorecard | 3/11 0/35 0/15 3/14 7/25 RV Parking X 16/100 3/11 0/35 3/15 1/14 9/25 RV Parking X 8/100 0/11 0/35 0/15 0/14 |

All Stores List Continued

| No Image Available Barley Hill Farm 5.66 miles Thornton Road, Milton Keynes, Buckinghamshire MK170HL | | | e Rentable S | Total Square Feet Rentable Square Footage Owned by | | 10,150 sqft 9,643 sqft Barley Hill Farm | | | Marketing Scorecard Contactability Paid Search | | |
|---|---------|---------------|--------------|--|---------|---|----------|----------|--|-------------|----------------------|
| Monday - 3 | Sunday | 08:00 AM - 08 | 3:00 PM | Opened Rate Volat | iility | N/ <i>I</i> 0% | 1 | | Search Social Media Website | | 0/15 0/14 9/25 |
| 20Sq.ft | 25Sq.ft | 35Sq.ft | 40Sq.ft | 50Sq.ft | 75Sq.ft | 80Sq.ft | 100Sq.ft | 150Sq.ft | 200Sq.ft | Car Parking | RV Parking |
| × | × | × | × | × | × | × | × | × | × | × | × |

StorTrack's Marketing Scorecard

The StorTrack Marketing Scorecard is a scoring mechanism for judging the activity and effectiveness of a Store's local marketing. This enables us to create a methodology for comparison and competitive insight.

The Scorecard is created by monitoring five different areas of a Store's marketing activities. StorTrack has created a weighted scoring process for each of these five categories. The category scores are what you see on the Marketing Scorecard page.

Website (25 Points)

| The Website Content scoring is based on the availability of the below factors: Multiple pages, Navigation, Photos, Video, Map/Directions, Reviews/Testimonials | 0-7 Score |
|--|-----------|
| Online Pricing for the store is based on the pricing data available online and the volatility. | 0-7 Score |
| Online promotions is based on the promotion advertised for the unit types and on the Home page of the store website. | 0-5 Score |
| The Metadata score is based on the search options available for finding a location, a sitemap, a search box to identify a specific page, etc. | 0-3 Score |
| Direct booking engine is scored based on the website ability to complete an online rental/reservation. | 0-3 Score |

Search (Nonorganic) (35 points)

The score for the store is determined based on the order of the search result occurrence and the a results within the Advertisement content section on the first page of the search results. The scores are listed below based searching on the following platforms with the keywords "self-storage [city name]".

| Buys Google Adwords | 0-12 Score |
|----------------------|------------|
| Buys Bing Ads | 0-9 Score |
| Buys Yelp Ads | 0-7 Score |
| Buys YellowPages Ads | 0-7 Score |



Search (organic) (15 points)

The score for the store is determined based on the keywords "self-storage [city name]" and if store appears on the first page of the search results.

| First Page on Google | 0-4 Score |
|---------------------------|-----------|
| First Page on Bing | 0-3 Score |
| First Page on Yelp | 0-3 Score |
| First Page on YellowPages | 0-3 Score |
| GoogleMaps | 0-2 Score |

Social Media (14 points)

The social media score is based on the availability of the company profile, location specific profile, and posts within the last week and last month.

| Facebook | 0-7 Score |
|----------|-----------|
| Twitter | 0-7 Score |

Contactability (11 points)

This score is based on the ease and methods to contact the store.

| Contact Form/Direct Phone Number | 0-3 Score |
|----------------------------------|-----------|
| 24/7 Customer Support Center | 0-3 Score |
| Chat Support on Website | 0-2 Score |
| 1-800/Toll Free Number | 0-3 Score |